



## January 17, 2024



#### The meeting will begin momentarily

We will take public comments at this meeting. Written comments for the record may also be submitted to the Cannabis Regulatory Commission before, during, and after the meeting at nj.gov/cannabis.



### Agenda

- Roll Call
- Executive Session (30 minutes)
- Approval of prior meeting minutes
- Chair's report
- Executive Director's report
- Publications for New Jersey Register
  - Rule proposal for cannabis consumption areas
- Consideration of applications for permit or license changes
  - Name changes



### Agenda

- Consideration of adult-use cannabis business applications
  - Conditional licenses
  - Conditional-to-annual conversions
  - Annual licenses
  - Expanded ATC certifications
- Cases, Claims, and Petitions
  - ATC employee ID cards
- Public Comment
- Adjournment



### Roll Call



# Executive Session (30 minutes)



# Approval of prior meeting minutes



## Chair's Report



# Executive Director's Report



# **Licensing Update – Total Licenses Submitted**

- as of January 3, 2024

- Total 2,461 applications submitted
- 1,695 applications have been approved
- 161 applications are under review in the Office of Licensing
- 311 applications are pending resubmission following cure
- 187 applications under review in the Office of Compliance & Investigations



#### **Updates on Dispensary Openings**

More than 90 medicinal and recreational dispensaries open in 20 counties.



#### **New Recreational-only Dispensaries**

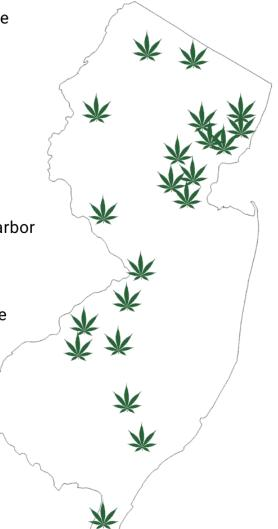
- Anja, Highland Park
- Baked by the River, Lambertville
- Cannabis Clubhouse, Sussex
- Cloud Nine Dispensary, North Plainfield
- Elevated Herb, West Milford
- Evolve Cannabis, Bordentown
- Hashery, Hackensack
- High Street Dispensary, Hackettstown
- · Hello High, Hammonton
- Highway 90, Evesham
- Joy Leaf, Roselle
- Med Leaf Dispensaries, Egg Harbor City
- · Nightjar, Bloomfield
- Phasal, Runnemede
- Royal M, Plainfield
- Shore House Canna, West Cape May
- Voltaire NJ, Mount Holly

#### New Expansion into Recreational

• URB'N, Newark

#### New Medicinal-only Dispensary

- MPX NJ, Pennsauken
- Sanctuary Cannabis, Scotch Plains
- Terrapin Investment Fund II, Hoboken





# Licensing Update — Total Recreational Licenses Approved

- as of January 3, 2024

- 1,322 conditionals
- 233 conditional-to-annual conversions
- 141 annuals
- 71 Expanded ATCs
- 1,767 Total: operating licenses awarded/issued



#### Applications up for consideration

- 22 conditional applications
- 36 conditional-to-annual conversion applications
- 12 annual applications
- 2 expanded ATCs



# **Current Patient Enrollment Numbers**

- As of January 16, 2024

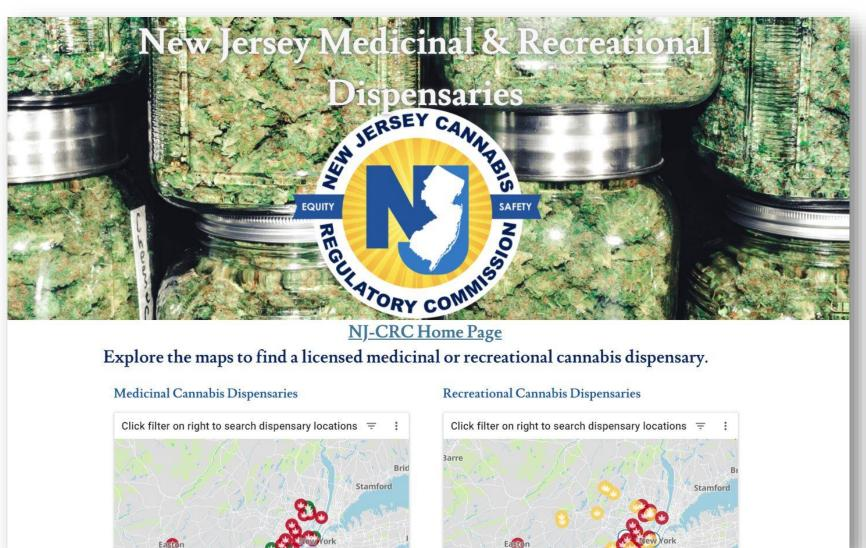
• Total patients: 88,670

• Caregivers: 5,277

• Doctors: 1,525



### Find a licensed dispensary



### Quarterly Data Report Q4 2023



(All data in this report is as of December 31st, 2023, unless otherwise stated.)



## **Awardee Application Data**



### **Awards by Class & Application Types**

| <u>License Type</u>  | <b>Approved Annual</b> | <b>Approved Conversion to Annual</b> | <b>Approved Conditional</b> | <b>Grand Total</b> |
|----------------------|------------------------|--------------------------------------|-----------------------------|--------------------|
| Class 1 Cultivator   | 30                     | 65                                   | 317                         | 412                |
| Class 2 Manufacturer | 23                     | 46                                   | 222                         | 291                |
| Class 3 Wholesaler   | -                      | -                                    | 1                           | 1                  |
| Class 4 Distributor  | -                      | -                                    | 2                           | 2                  |
| Class 5 Retailer     | 82                     | 122                                  | 777                         | 981                |
| Class 6 Delivery     | -                      | -                                    | 2                           | 2                  |
| Testing Laboratory   | 6                      | -                                    | -                           | 6                  |
| Grand Total          | 141                    | 233                                  | 1321                        | 1695               |

| License Type         | Approved Annual | Approved Conversion to Annual | Approved Conditional | Grand Total |
|----------------------|-----------------|-------------------------------|----------------------|-------------|
| Class 1 Cultivator   | 21.28%          | 27.90%                        | 24.00%               | 24.31%      |
| Class 2 Manufacturer | 16.31%          | 19.74%                        | 16.81%               | 17.17%      |
| Class 3 Wholesaler   | 0.00%           | 0.00%                         | 0.08%                | 0.06%       |
| Class 4 Distributor  | 0.00%           | 0.00%                         | 0.15%                | 0.12%       |
| Class 5 Retailer     | 58.16%          | 52.36%                        | 58.82%               | 57.88%      |
| Class 6 Delivery     | 0.00%           | 0.00%                         | 0.15%                | 0.12%       |
| Testing Laboratory   | 4.26%           | 0.00%                         | 0.00%                | 0.35%       |
| Grand Total          | 100.00%         | 100.00%                       | 100.00%              | 100.00%     |



#### **DVOB and SEB Awardees**

| 374 Annual Licenses Awarded* |     |     |
|------------------------------|-----|-----|
| Social Equity Businesses     | 65  | 17% |
| Diversely-Owned Businesses   | 266 | 71% |

Note: Twenty-six awarded licenses were designated as both Social Equity Businesses and Diversely-Owned Businesses.

<sup>\*</sup>Includes conditional-to-annual conversions



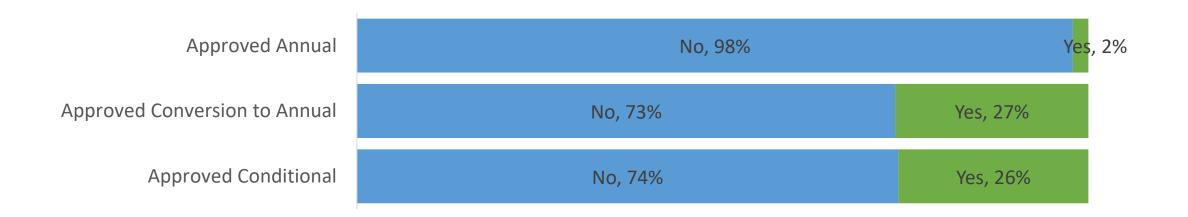
### **Key Population Data of Awardees**

| Key Population            | <b>Conditional Submission</b> | <b>Conditional Approval</b> | <u>Annual Submission</u> | Annual Approval |
|---------------------------|-------------------------------|-----------------------------|--------------------------|-----------------|
| Justice Involved          | 19%                           | 19%                         | 13%                      | 14%             |
| Minority Owned            | 50%                           | 48%                         | 37%                      | 41%             |
| Black or African American | 20%                           | 19%                         | 12%                      | 12%             |
| Hispanic or Latino        | 12%                           | 12%                         | 7%                       | 7%              |



### **Awards by Social Equity Status**

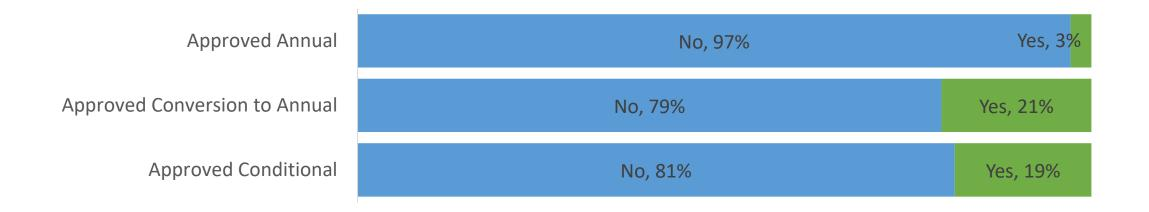
|                               | Social Equ | ity Business |              |
|-------------------------------|------------|--------------|--------------|
| <u>License</u>                | No         | <u>Yes</u>   | <u>Total</u> |
| Approved Annual               | 138        | 3            | 141          |
| Approved Conversion to Annual | 171        | 62           | 233          |
| Approved Conditional          | 978        | 343          | 1321         |
| Grand Total                   | 1287       | 408          | 1695         |





# **Majority Ownership Awardees with Prior Marijuana Conviction**

|                               | Previous Ma | rijuana Conviction |              |
|-------------------------------|-------------|--------------------|--------------|
| <u>License</u>                | <u>No</u>   | <u>Yes</u>         | <u>Total</u> |
| Approved Annual               | 137         | 4                  | 141          |
| Approved Conversion to Annual | 185         | 48                 | 233          |
| Approved Conditional          | 1075        | 246                | 1321         |
| Grand Total                   | 1397        | 298                | 1695         |





# Diversely-Owned Business Awardees by Application Type

|                               | Diversely C | wned Business |              |
|-------------------------------|-------------|---------------|--------------|
| <u>License</u>                | <u>No</u>   | <u>Yes</u>    | <u>Total</u> |
| Approved Annual               | 46          | 95            | 141          |
| Approved Conversion to Annual | 64          | 169           | 233          |
| Approved Conditional          | 367         | 954           | 1321         |
| Grand Total                   | 477         | 1218          | 1695         |

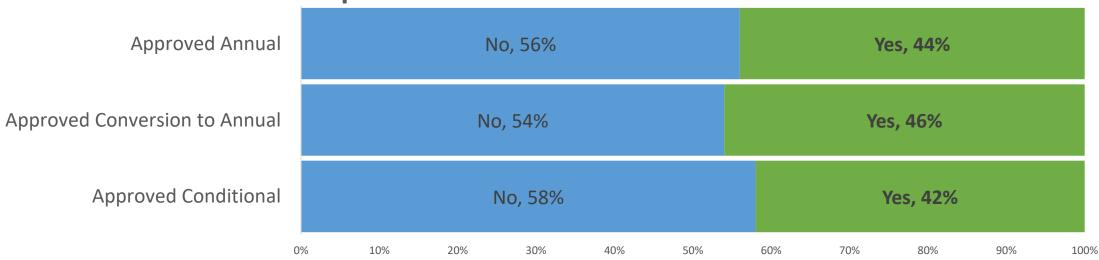
| Approved Annual               | No, 33% | Yes, 67% |
|-------------------------------|---------|----------|
| Approved Conversion to Annual | No, 27% | Yes, 73% |
| Approved Conditional          | No, 28% | Yes, 72% |



#### **Impact Zone Business Awardees**

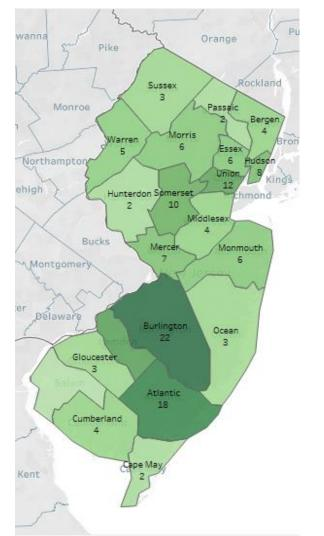
|                               | Impact Zo | one Business |              |
|-------------------------------|-----------|--------------|--------------|
| Business Category             | No        | <u>Yes</u>   | <u>Total</u> |
| Approved Annual               | 79        | 62           | 141          |
| Approved Conversion to Annual | 126       | 107          | 233          |
| Approved Conditional          | 768       | 553          | 1321         |
| Grand Total                   | 973       | 722          | 1695         |







# **Annual Licensee Awardees Distribution by County**

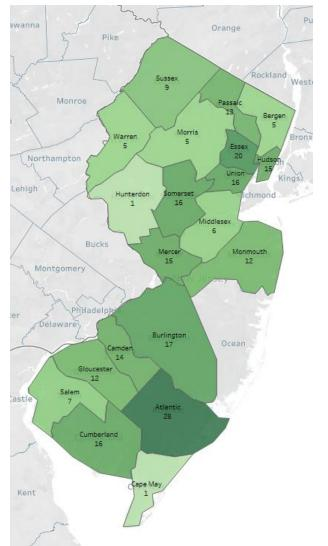


| Annual Awardees |               |  |  |
|-----------------|---------------|--|--|
| County          | <u>Number</u> |  |  |
| Atlantic        | 18            |  |  |
| Bergen          | 4             |  |  |
| Burlington      | 22            |  |  |
| Camden          | 13            |  |  |
| Cape May        | 2             |  |  |
| Cumberland      | 4             |  |  |
| Essex           | 6             |  |  |
| Gloucester      | 3             |  |  |
| Hudson          | 8             |  |  |
| Hunterdon       | 2             |  |  |
| Mercer          | 7             |  |  |
| Middlesex       | 4             |  |  |
| Monmouth        | 6             |  |  |
| Morris          | 6             |  |  |
| Ocean           | 3             |  |  |
| Passaic         | 2             |  |  |
| Salem           | 1             |  |  |
| Somerset        | 10            |  |  |
| Sussex          | 3             |  |  |
| Union           | 12            |  |  |
| Warren          | 5             |  |  |

|             | A                  | nnual Awardee by Cou | nty & License Typ | pe                 |                    |
|-------------|--------------------|----------------------|-------------------|--------------------|--------------------|
| County      | Class 1 Cultivator | Class 2 Manufacturer | Class 5 Retailer  | Testing Laboratory | <u>Grand Total</u> |
| Atlantic    | 5                  | 2                    | 11                | -                  | 18                 |
| Bergen      | 1                  | 1                    | 2                 | -                  | 4                  |
| Burlington  | 7                  | 2                    | 11                | 2                  | 22                 |
| Camden      | 1                  | 1                    | 10                | 1                  | 13                 |
| Cape May    | 1                  | -                    | 1                 | -                  | 2                  |
| Cumberland  | 2                  | 2                    | -                 | -                  | 4                  |
| Essex       | 1                  | 1                    | 4                 | -                  | 6                  |
| Gloucester  | 2                  | -                    | 1                 | -                  | 3                  |
| Hudson      | -                  | -                    | 8                 | -                  | 8                  |
| Hunterdon   | -                  | -                    | 2                 | -                  | 2                  |
| Mercer      | 2                  | 4                    | -                 | 1                  | 7                  |
| Middlesex   | -                  | -                    | 4                 | -                  | 4                  |
| Monmouth    | 1                  | 1                    | 4                 | -                  | 6                  |
| Morris      | -                  | 1                    | 3                 | 2                  | 6                  |
| Ocean       | -                  | -                    | 3                 | -                  | 3                  |
| Passaic     | 1                  | -                    | 1                 | -                  | 2                  |
| Salem       | -                  | 1                    | -                 | -                  | 1                  |
| Somerset    | 1                  | 1                    | 8                 | -                  | 10                 |
| Sussex      | 1                  | 1                    | 1                 | -                  | 3                  |
| Union       | 2                  | 3                    | 7                 | -                  | 12                 |
| Warren      | 2                  | 2                    | 1                 | -                  | 5                  |
| Grand Total | 30                 | 23                   | 82                | 6                  | 141                |



# **Conditional-to-annual Conversions Distribution by County**



| Conversions to Annual by County |                        |  |
|---------------------------------|------------------------|--|
| County                          | <b>Approved Annual</b> |  |
| Atlantic                        | 28                     |  |
| Bergen                          | 5                      |  |
| Burlington                      | 17                     |  |
| Camden                          | 14                     |  |
| Cape May                        | 1                      |  |
| Cumberland                      | 16                     |  |
| Essex                           | 20                     |  |
| Gloucester                      | 12                     |  |
| Hudson                          | 15                     |  |
| Hunterdon                       | 1                      |  |
| Mercer                          | 15                     |  |
| Middlesex                       | 6                      |  |
| Monmouth                        | 12                     |  |
| Morris                          | 5                      |  |
| Passaic                         | 13                     |  |
| Salem                           | 7                      |  |
| Somerset                        | 16                     |  |
| Sussex                          | 9                      |  |
| Union                           | 16                     |  |
| Warren                          | 5                      |  |

| <u>County</u> | Class 1 Cultivator | Class 2 Manufacturer | Class 5 Retailer | <b>Grand Total</b> |
|---------------|--------------------|----------------------|------------------|--------------------|
| Atlantic      | 13                 | 3                    | 12               | 28                 |
| Bergen        | -                  | 2                    | 3                | 5                  |
| Burlington    | 6                  | 3                    | 8                | 17                 |
| Camden        | 2                  | 2                    | 10               | 14                 |
| Cape May      | -                  | -                    | 1                | 1                  |
| Cumberland    | 9                  | 7                    | -                | 16                 |
| Essex         | 3                  | 3                    | 14               | 20                 |
| Gloucester    | 3                  | 2                    | 7                | 12                 |
| Hudson        | -                  | -                    | 15               | 15                 |
| Hunterdon     | -                  | -                    | 1                | 1                  |
| Mercer        | 6                  | 4                    | 5                | 16                 |
| Middlesex     | -                  | 3                    | 3                | 6                  |
| Monmouth      | 5                  | 4                    | 3                | 12                 |
| Morris        | -                  | 1                    | 4                | 5                  |
| Passaic       | 3                  | 3                    | 7                | 13                 |
| Salem         | 4                  | 2                    | 1                | 7                  |
| Somerset      | 4                  | 2                    | 10               | 16                 |
| Sussex        | 3                  | 1                    | 5                | 9                  |
| Union         | 3                  | 3                    | 10               | 16                 |
| Warren        | 1                  | 1                    | 3                | 5                  |
| Grand Total   | 66                 | 46                   | 122              | 233                |



### **Quarterly Data Benchmarks**



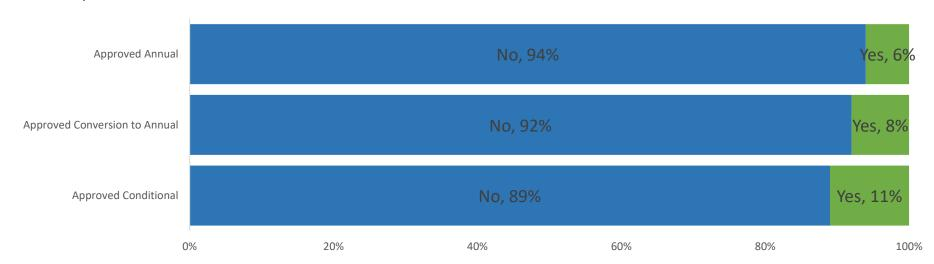
## Approved Licensee Persons of Hispanic or Latino of Any Race (Yes or No)

#### Hispanic or Latino

120%

| <u>Licensees</u>              | <u>No</u> | <u>Yes</u> | <b>Grand Total</b> |
|-------------------------------|-----------|------------|--------------------|
| Approved Annual               | 596       | 40         | 636                |
| Approved Conversion to Annual | 791       | 69         | 860                |
| Approved Conditional          | 3072      | 399        | 3471               |
| Grand Total                   | 4459      | 508        | 4967               |

#### Hispanic or Latino





### **Diversely-Owned Benchmark Data**

|                                 | <u>Number</u> | Percent of Licensees | <u>Benchmark</u> | Plus/(Minus) |
|---------------------------------|---------------|----------------------|------------------|--------------|
| Minority Owned                  | 787           | 46%                  | 15%              | +31%         |
| Woman or Disabled Veteran Owned | 777           | 46%                  | 15%              | +31%         |



# **ODI Update: Diversely-Owned Certification Data**

|                        | New AU        | Licenses   | Expansions    | Percent of Lic | enses Awarded        |
|------------------------|---------------|------------|---------------|----------------|----------------------|
| DOB Certification Type | <u>Annual</u> | Conversion | <u>Annual</u> | New AU         | <u>Total Awarded</u> |
| DVOB                   | 3             | 2          | 0             | 1.3%           | 1.1%                 |
| MBE                    | 33            | 41         | 0             | 20%            | 17%                  |
| MBE/DVOB               | 0             | 1          | 0             | 0%             | 0%                   |
| MDVOB                  | 2             | 1          | 0             | 1%             | 1%                   |
| MWBE                   | 20            | 48         | 5             | 18%            | 17%                  |
| MWBE/DVOB              | 0             | 2          | 0             | 1%             | 0%                   |
| WBE                    | 38            | 60         | 3             | 26%            | 23%                  |
| No Certification       | 45            | 78         | 49            | 33%            | 40%                  |
| Sub Total by Type      | 141           | 233        | 57            |                |                      |
| Sub Total by Group     | 374           |            | 57            |                |                      |
| Grand Total            |               | 431        |               |                |                      |



# **ODI Update: Diversely-Owned Benchmarks**

| Benchmarks Including Expansion Licensees |                      |                  |              |  |
|--|----------------------|------------------|--------------|--|
|  | Percent of Licensees | <u>Benchmark</u> | Plus/(Minus) |  |
| Minority Owned                           | 35%                  | 15%              | +20%         |  |
| Woman or Disabled Veteran Owned          | 40%                  | 15%              | +25%         |  |



# Reconciled Race/Ethnicity for Annual Awardees

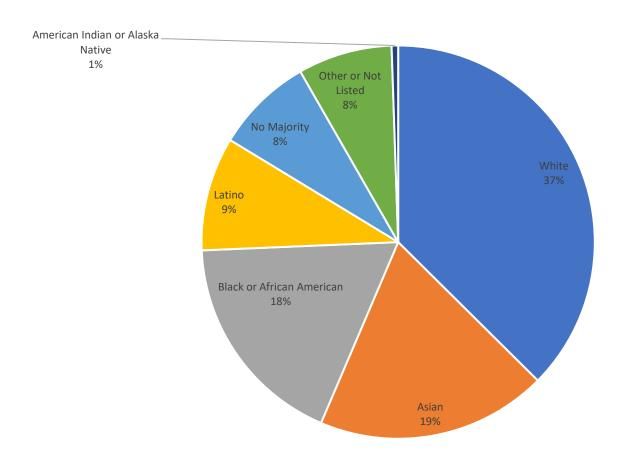
| Reconciled Majority Owner Race/Ethnicity Table (DORES/Self-Report) |               |                   |  |
|--|---------------|-------------------|--|
| <u>Race</u>  | <u>Number</u> | <u>Percentage</u> |  |
| White  | 140           | 37%               |  |
| Asian  | 71            | 19%               |  |
| Black or African American  | 67            | 18%               |  |
| Hispanic or Latino   | 35            | 9%                |  |
| No POI Majority or Certification                                   | 30            | 8%                |  |
| Other or Not Listed  | 29            | 8%                |  |
| American Indian or Alaska Native                                   | 2             | 1%                |  |
| Grand Total  | 374           | 100%              |  |

**Note: Includes all Annual/Conversion to Annual Awardees** 



#### Reconciled Race/Ethnicity for Annual Awardees

Reconciled Majority Ownership (DORES/Self-Report)



Note: Includes all Annual/Conversion to Annual Awardees



### **Operational Business Data**



# Operational Businesses Licensed under CREAMM Act (N=59)

| DORES Certifications       |               |                   |  |  |  |
|----------------------------|---------------|-------------------|--|--|--|
| <b>DORES Certification</b> | <u>Number</u> | <u>Percentage</u> |  |  |  |
| No Certification           | 20            | 34%               |  |  |  |
| WBE                        | 17            | 29%               |  |  |  |
| MBE                        | 12            | 20%               |  |  |  |
| MBE/WBE                    | 9             | 15%               |  |  |  |
| DVOB                       | 1             | 2%                |  |  |  |
| Grand Total                | 59            | 100%              |  |  |  |



# Operational Businesses Licensed under CREAMM Act (N=59)

| Reconciled Majority Owner Race/Ethnicity Table (DORES/Self-Report) |    |      |  |  |
|--|----|------|--|--|
| Race/Ethnicity <u>Number</u> <u>Per</u>                            |    |      |  |  |
| Other or Not Listed  | 17 | 29%  |  |  |
| Asian  | 13 | 22%  |  |  |
| White  | 10 | 17%  |  |  |
| Hispanic or Latino   | 9  | 15%  |  |  |
| Entity of Interest & No Certification                              | 6  | 10%  |  |  |
| Black or African American  | 4  | 7%   |  |  |
| Grand Total  | 59 | 100% |  |  |



# Operational Businesses Licensed under CREAMM Act (N=59)

| License Type         |               |                   |  |  |
|----------------------|---------------|-------------------|--|--|
| <u>License Type</u>  | <u>Number</u> | <u>Percentage</u> |  |  |
| Class 1 Cultivator   | 5             | 7%                |  |  |
| Class 2 Manufacturer | 4             | 7%                |  |  |
| Class 5 Retailer     | 45            | 79%               |  |  |
| Testing Laboratory   | 5             | 7%                |  |  |
| Grand Total          | 59            | 100%              |  |  |

| Key Categories                |            |           |  |  |
|-------------------------------|------------|-----------|--|--|
| Category                      | <u>Yes</u> | <u>No</u> |  |  |
| Impact Zone Business          | 38%        | 62%       |  |  |
| Previous Marijuana Conviction | 11%        | 89%       |  |  |
| Social Equity                 | 15%        | 85%       |  |  |
| Diversely Owned               | 67%        | 33%       |  |  |



## Publications for New Jersey Register



## Proposed rules for cannabis consumption areas

- New rules would:
  - Allow operation of consumption areas after applying and receiving an endorsement from the NJ-CRC.
  - Allow operation of one (1) cannabis consumption area, regardless of the number of class 5 cannabis retailer licenses or ATC dispensary permits.
  - Prohibit the sale of tobacco products, alcohol, and food in consumption areas.
  - Require patrons to present valid photo identification to show proof of age (21 years or older) to enter the consumption area.
  - Allow medicinal cannabis patients to bring in cannabis items from other retailers for their use in the consumption area.
  - Allow consumers to bring food or have food delivered, if allowed by the business and municipality.



## Proposed rules for cannabis consumption areas

- Framework for the fees associated with cannabis consumption area endorsements is:
  - \$1,000 for the initial or renewal fee for a microbusiness cannabis consumption area endorsement.
  - \$5,000 for a standard cannabis consumption area endorsement.
- Consumption area endorsements are valid for one (1) year and must be renewed annually.



To approve proposed rules for cannabis consumption areas



## Consideration of Applications for Permit or License Changes



### Name change application:

- Yuma Way NJ, LLC Garfield Gardens Dispensary, LLC
- Cannabis NJ, LLC Green Oasis Dispensary NJ, LLC



# To approve name change applications



# Consideration of Adult-use Cannabis Business Applications



### **Conditional applications:**

- 22 conditional licenses
  - 7 cultivators
  - 2 manufacturers
  - 2 wholesaler
  - 1 distributor
  - 9 retailers
  - 1 delivery



## Adult-Use: Consideration of <u>conditional</u> applications

| No. | Application ID | Applicant Business Name      | License Class | Business Category |
|-----|----------------|------------------------------|---------------|-------------------|
| 1   | 3437           | Elevated Esentials's         | Cultivator    | Microbusiness     |
| 2   | 3043           | Endure Exotics LLC           | Cultivator    | Microbusiness     |
| 3   | 5644           | Equality Richman Estates     | Cultivator    | Microbusiness     |
| 4   | 4364           | Garden River Inc             | Cultivator    | Microbusiness     |
| 5   | 4939           | High End Gardens             | Cultivator    | Microbusiness     |
| 6   | 5083           | Greenway Systems LLC         | Cultivator    | Standard          |
| 7   | 2954           | Suave Genetics LLC           | Cultivator    | Standard          |
| 8   | 5517           | Garden River Inc             | Manufacturer  | Microbusiness     |
| 9   | 5222           | The Chandler Collection      | Manufacturer  | Microbusiness     |
| 10  | 5545           | Green Street Cultivation LLC | Wholesaler    | Microbusiness     |
| 11  | 5087           | 87K Transport                | Wholesaler    | Standard          |
| 12  | 5087           | 87K Transport                | Distributor   | Standard          |
| 13  | 5241           | Endure Exotics LLC           | Retailer      | Microbusiness     |
| 14  | 5004           | feels good dispensary        | Retailer      | Microbusiness     |
| 15  | 4145           | Green Eyed Chief             | Retailer      | Microbusiness     |



## Adult-Use: Consideration of <u>conditional</u> applications

| No. | Application ID | Applicant Business Name         | License Class | Business Category |
|-----|----------------|---------------------------------|---------------|-------------------|
| 16  | 5366           | Axis Wellness LLC               | Retailer      | Standard          |
| 17  | 5973           | Emerald Isle Dispensary LLC     | Retailer      | Standard          |
| 18  | 5708           | Green Hill NJ LLC               | Retailer      | Standard          |
| 19  | 4747           | INSA Middle Township LLC        | Retailer      | Standard          |
| 20  | 5425           | New Day Neighborhood Dispensary | Retailer      | Standard          |
| 21  | 5712           | Temporary Trichom LLC           | Retailer      | Standard          |
| 22  | 5494           | California Honey Corp.          | Delivery      | Standard          |



# To approve 22 conditional license applications



## Conditional-to-Annual license conversion applications

- 36 conditional-to-annual conversion licenses
  - 7 cultivators
  - 8 manufacturers
  - 21 retailers



## Adult-Use: Consideration of <u>conditional-to-annual license conversion</u> applications

| No. | Conversion<br>Application ID | Applicant Business Name            | Conditional<br>Application ID | License Class | Business Category |
|-----|------------------------------|------------------------------------|-------------------------------|---------------|-------------------|
| 1   | 3449                         | West Orange Farms                  | 1361                          | Cultivator    | Microbusiness     |
| 2   | 4343                         | Bliss New Jersey Inc               | 2202                          | Cultivator    | Standard          |
| 3   | 3008                         | Jessika Mialaa LLC                 | 1065                          | Cultivator    | Standard          |
| 4   | 2695                         | Lucky Buds LLC                     | 2361                          | Cultivator    | Standard          |
| 5   | 3617                         | Organic Green Buds LLC             | 1994                          | Cultivator    | Standard          |
| 6   | 2925                         | Quail Pond Farms                   | 1176                          | Cultivator    | Standard          |
| 7   | 3422                         | Victory Natural Farms LLC          | 1358                          | Cultivator    | Standard          |
| 8   | 4156                         | TLEHL Inc                          | 2669                          | Manufacturer  | Microbusiness     |
| 9   | 2995                         | DMW Holdings LLC                   | 1264                          | Manufacturer  | Standard          |
| 10  | 3340                         | Garden Society NJ LLC              | 1078                          | Manufacturer  | Standard          |
| 11  | 3843                         | Heritage Cannabis Farms LLC        | 2787                          | Manufacturer  | Standard          |
| 12  | 3600                         | Lucky Buds LLC                     | 2444                          | Manufacturer  | Standard          |
| 13  | 2796                         | Mule Extracts LLC                  | 1312                          | Manufacturer  | Standard          |
| 14  | 2773                         | Statewide Property Holdings NJ LLC | 2156                          | Manufacturer  | Standard          |
| 15  | 3423                         | Victory Natural Farms LLC          | 2306                          | Manufacturer  | Standard          |



## Adult-Use: Consideration of <u>conditional-to-annual license conversion</u> applications

| No. | Conversion Application ID | Applicant Business Name    | Conditional<br>Application ID | License Class | Business Category |
|-----|---------------------------|----------------------------|-------------------------------|---------------|-------------------|
| 16  | 4288                      | Andover Cannabis LLC       | 2639                          | Retailer      | Microbusiness     |
| 17  | 3805                      | Atlantic Flower            | 2697                          | Retailer      | Microbusiness     |
| 18  | 2964                      | Butler & Baldwin LLC       | 1684                          | Retailer      | Microbusiness     |
| 19  | 3973                      | Essence Wellness           | 1806                          | Retailer      | Microbusiness     |
| 20  | 3619                      | High Key 201 LLC           | 1733                          | Retailer      | Microbusiness     |
| 21  | 4676                      | Jane's Joint               | 2129                          | Retailer      | Microbusiness     |
| 22  | 4675                      | NJ Pure                    | 1996                          | Retailer      | Microbusiness     |
| 23  | 2875                      | Peaches Garden, LLC        | 2033                          | Retailer      | Microbusiness     |
| 24  | 2961                      | Queen of Spades LLC        | 1843                          | Retailer      | Microbusiness     |
| 25  | 4171                      | Central Jersey Dispensary  | 1677                          | Retailer      | Standard          |
| 26  | 5005                      | Community Greenhouse LLC   | 1755                          | Retailer      | Standard          |
| 27  | 2625                      | Cure Wellness NJ LLC       | 2132                          | Retailer      | Standard          |
| 28  | 3415                      | Emerald Tea Supply Company | 1570                          | Retailer      | Standard          |
| 29  | 3027                      | Fresh Elizabeth LLC        | 2542                          | Retailer      | Standard          |
| 30  | 3265                      | La Vida Gardens LLC        | 2309                          | Retailer      | Standard          |



## Adult-Use: Consideration of <u>conditional-to-annual license conversion</u> applications

| No. | Conversion<br>Application ID | Applicant Business Name     | Conditional<br>Application ID | License Class | Business Category |
|-----|------------------------------|-----------------------------|-------------------------------|---------------|-------------------|
| 31  | 2895                         | Mad Hatter Dispensaries LLC | 2293                          | Retailer      | Standard          |
| 32  | 3247                         | Shigh LLC                   | 2355                          | Retailer      | Standard          |
| 33  | 3434                         | STIIIZY New Jersey LLC      | 1492                          | Retailer      | Standard          |
| 34  | 3286                         | The Dispensary of Somerset  | 2672                          | Retailer      | Standard          |
| 35  | 2872                         | The Dispensary of Union     | 1473                          | Retailer      | Standard          |
| 36  | 2762                         | The Frosted Nug at Red Bank | 2019                          | Retailer      | Standard          |



# To approve 36 conditional-to-annual license conversion applications



### **Annual license applications**

- 12 annual licenses
  - 1 cultivator
  - 2 manufacturers
  - 9 retailers



# Adult-Use: Consideration of <u>annual</u> <u>license</u> applications

| No. | Application ID | Applicant Business Name               | License Class | Business Category |
|-----|----------------|---------------------------------------|---------------|-------------------|
| 1   | 1091           | Trulieve NJ, Inc.                     | Cultivator    | Standard          |
| 2   | 3105           | Prowess Cannabis, LLC                 | Manufacturer  | Standard          |
| 3   | 1029           | Trulieve NJ, Inc.                     | Manufacturer  | Standard          |
| 4   | 3353           | Green Leaf Cannabis LLC               | Retailer      | Microbusiness     |
| 5   | 4354           | Kota Canna LLC                        | Retailer      | Microbusiness     |
| 6   | 2930           | B Caf Dispensary                      | Retailer      | Standard          |
| 7   | 2611           | BaM Body and Mind Dispensary NJ, Inc. | Retailer      | Standard          |
| 8   | 4378           | Indoveda LLC                          | Retailer      | Standard          |
| 9   | 3593           | Marvin's Garden LLC                   | Retailer      | Standard          |
| 10  | 4122           | Mountain Dispensary                   | Retailer      | Standard          |
| 11  | 2579           | Shipwreck'd LLC                       | Retailer      | Standard          |
| 12  | 2038           | The Medicine Woman, LLC               | Retailer      | Standard          |



# To approve 12 annual license applications



#### **Expanded ATC certifications:**

- Sanctuary Cannabis LLC, Class 5 Retailer, 2581 Route 22 West,
   Scotch Plains
- Harmony Foundation of New Jersey, Inc.:
  - Class 1 Cultivator, 144 Route 94, Lafayette
  - Class 2 Manufacturer, 144 Route 94, Lafayette



# Vote: To approve Sanctuary Cannabis LLC expansion certification



# To approve Harmony Foundation of New Jersey, Inc. expansion certification



# Cases, claims & petitions



#### **ATC Identification Cards**

#### **Recommendation on Rehabilitation:**

- Reinstatement of ATC employee identification cards
- Regarding employees at 5 ATCs
- Received notice that criminal history check revealed disqualifying conviction
- Employees were given opportunity to challenge the accuracy of their criminal history results and/or request a determination of rehabilitation



# To approve reinstatement of 5 ATC ID cards





### **Public comment**

- 1. Speakers signed up in advance.
- 2. 3 minutes per speaker.
- 3. Please be respectful, concise and on-topic to issues the Commission has the power to address and/or should be aware of.
- 4. Do not use this time to market or advertise private businesses.
- 5. May also submit comments in writing at NJ.gov/cannabis/meetings



# 3:00

### **Public Comment**

- 1. Speakers signed up in advance.
- 2. 3 minutes per speaker.
- 3. Please keep comments focused on items the NJ-CRC has the power to address or should be aware of.
- 4. Do not use this time to market or advertise private businesses.
- 5. Must be listed by name or phone number submitted on request to speak.
- 6. Host will ask you to unmute when it is your turn.
- 7. On phone \*6 to mute or unmute when it is your turn
- 8. May also submit comments in writing at NJ.gov/cannabis/meetings



## Adjournment

Details for our next meeting will be posted on nj.gov/cannabis/meetings